2023 City of Wentzville Community Survey: Findings Report



Benchmarking Analysis

Benchmarking Analysis

Overview

ETC Institute's *DirectionFinder®* program was originally developed in 1999 to help community leaders use statistically valid community survey data as a tool for making better decisions. Since November 1999, the survey has been administered in more than 500 cities and counties in 49 states. Most participating communities conduct the survey on an annual or biennial basis.

This report contains benchmarking data from two sources: (1) a national survey that was administered by ETC Institute during the fall of 2021 to a random sample of over 9,000 residents in the continental United States and (2) a regional survey that was administered by ETC Institute during the fall of 2021 to a random sample of residents living in the Plains Region of the United States. The Plains Region includes the states of North and South Dakota, Minnesota, Iowa, Nebraska, Wisconsin, Illinois, Kansas, Missouri and Oklahoma.

The charts on the following pages show how the results for the City of Wentzville compare to the national average and the Plains regional average. The blue bar shows the results for the City of Wentzville. The red bar shows the Plains regional average from communities that administered the *DirectionFinder*[®] survey during the fall of 2021. The yellow bar shows the results of a national survey that was administered by ETC Institute to a random sample of more than 9,000 U.S. residents during the fall of 2021.

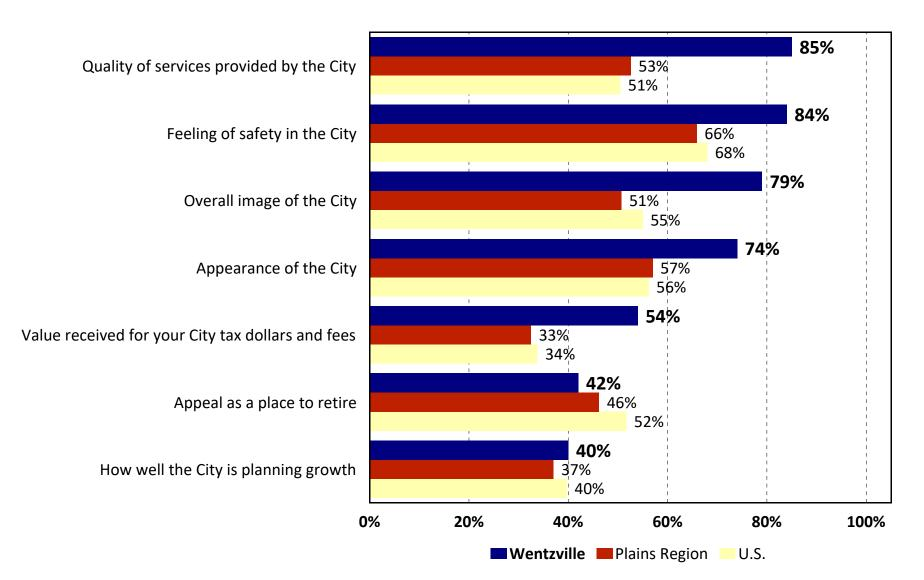


National Benchmarks

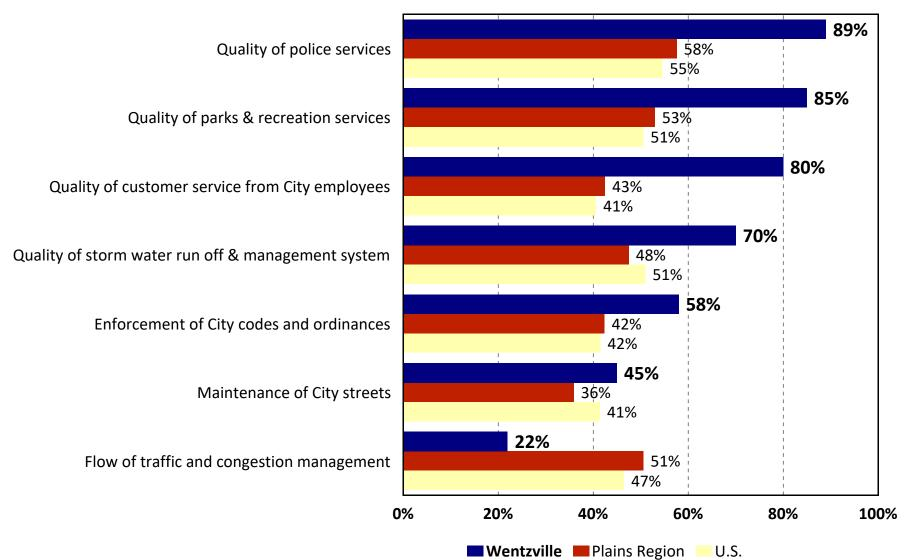
Note: The benchmarking data contained in this report is protected intellectual property. Any reproduction of the benchmarking information in this report by persons or organizations not directly affiliated with the City of Wentzville, Missouri is not authorized without written consent from ETC Institute.

Ratings of Issues that Influence Perceptions of the City Wentzville vs. Plains Region vs. the U.S.

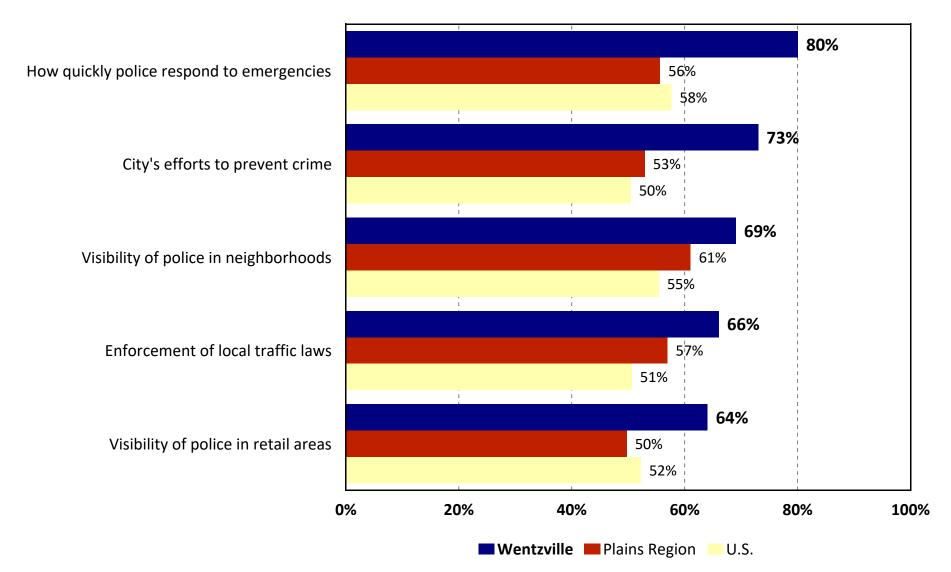
by percentage of respondents who rated the item 4 or 5 on a 5-point scale where 5 was "excellent" and 1 was "poor" (excluding don't knows)



Satisfaction with Major Categories of City Services <u>Wentzville vs. Plains Region vs. the U.S.</u>

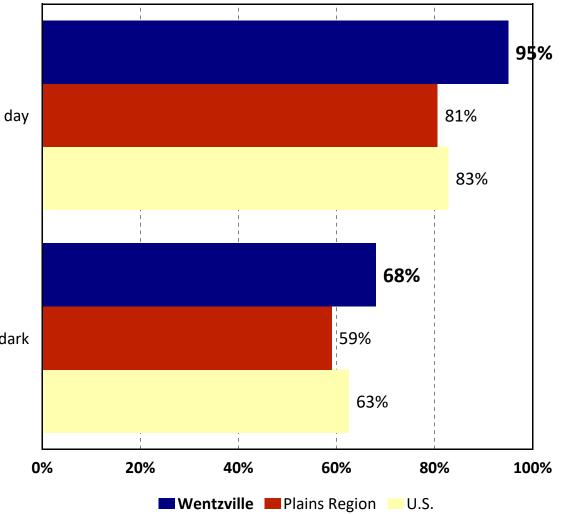


Satisfaction with Public Safety <u>Wentzville vs. Plains Region vs. the U.S.</u>



How Safe Residents Feel in Their Community <u>Wentzville vs. Plains Region vs. the U.S.</u>

by percentage of respondents who rated the item 4 or 5 on a 5-point scale where 5 was "very safe" and 1 was "very unsafe" (excluding don't knows)

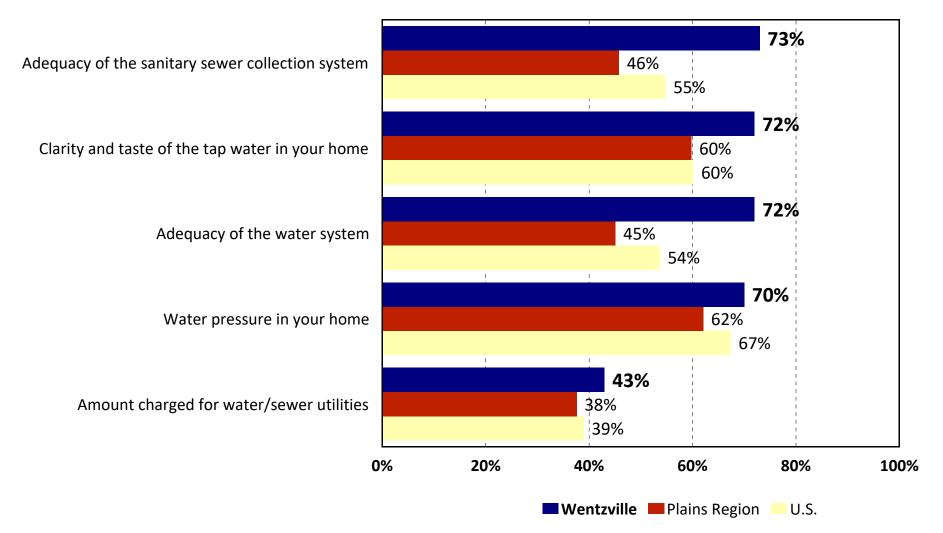


Walking alone in your neighborhood during the day

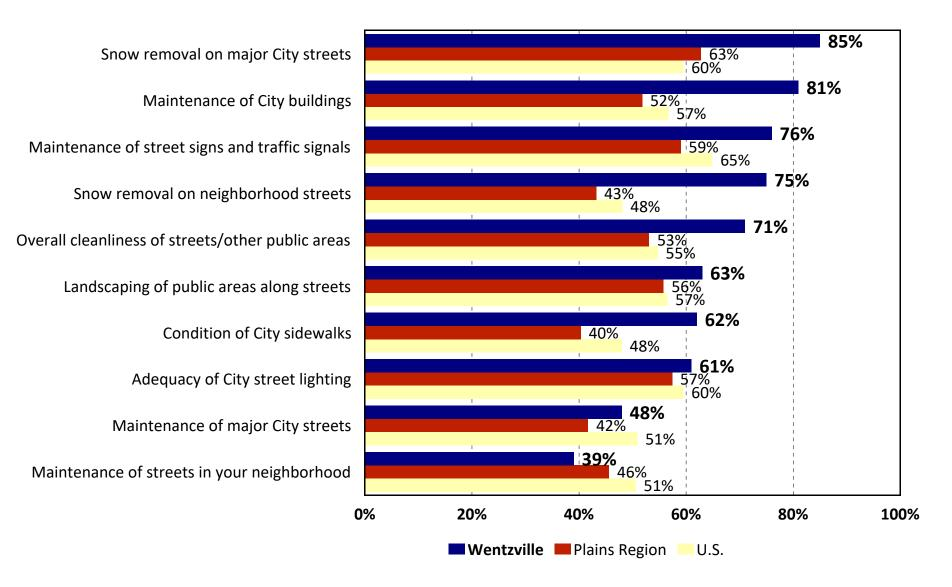
Walking alone in your neighborhood after dark

Satisfaction with Sewer and Water Utilities and Storm Water Management

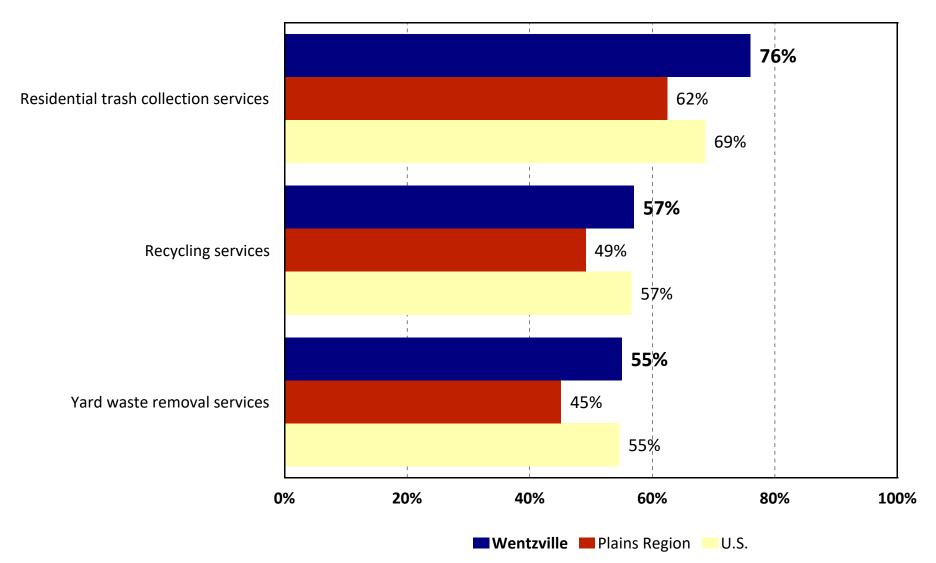
Wentzville vs. Plains Region vs. the U.S.



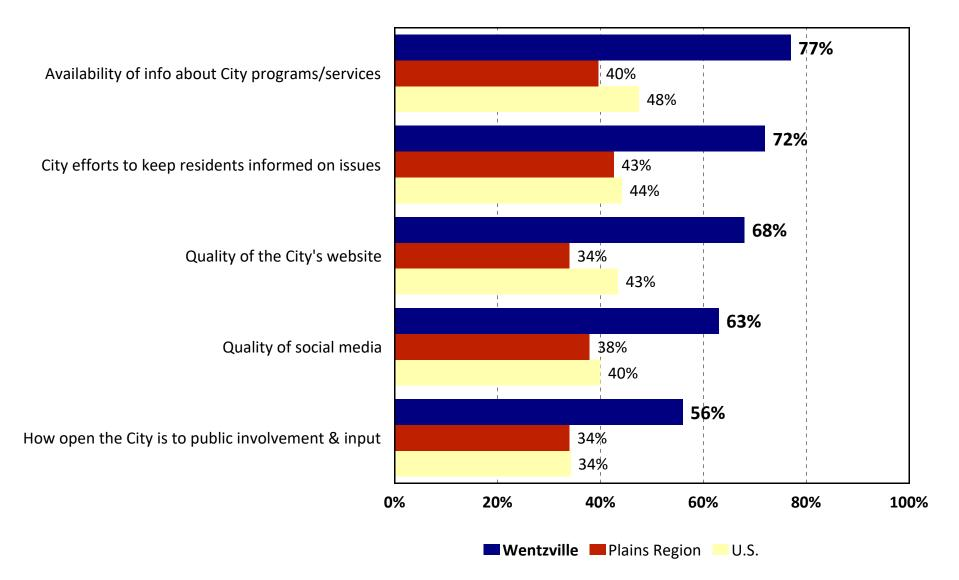
Satisfaction with City Maintenance/Public Works <u>Wentzville vs. Plains Region vs. the U.S.</u>



Satisfaction with Solid Waste Services <u>Wentzville vs. Plains Region vs. the U.S.</u>



Satisfaction with Communication Wentzville vs. Plains Region vs. the U.S.



Satisfaction with Property Maintenance Codes Wentzville vs. Plains Region vs. the U.S.

